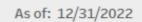
#### Caltech

### 1 - Fundraising Summary Report

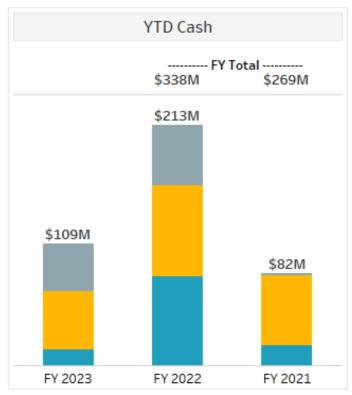


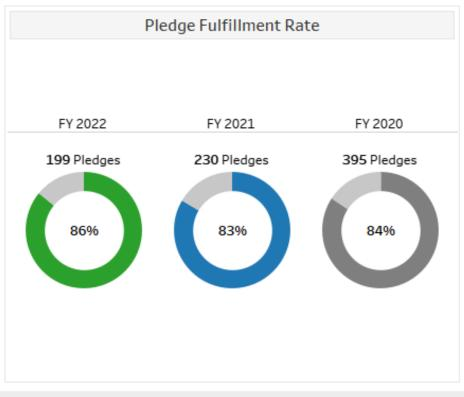
CONFIDENTIAL



FY 2023 YTD Giving by Level					
Gift Level	Donors	Gift Total	% of Total		
\$25M+	0	\$0	0%		
\$5M - \$24.9M	2	\$10,135,000	19%		
\$1M - \$4.9M	11	\$24,779,622	47%		
\$500K - \$999.9K	11	\$7,017,018	13%		
\$100K - \$499.9K	41	\$6,113,365	11%		
\$50K - \$99.9K	27	\$1,690,709	3%		
\$10K - \$49.9K	111	\$1,910,463	4%		
Below \$10K	1,687	\$1,535,689	3%		
Total	1,890	\$53,181,865	100%		

YTD by Constituents				
	FY 2023	FY 2022	FY 2021	
Alumni	\$26M	\$46M	\$17M	
Faculty & Staff	\$0M	\$1M	\$1M	
Friends	\$14M	\$50M	\$13M	
Foundations	\$11M	\$149M	\$7M	
Corporations	\$2M	\$2M	\$2M	
Other Orgs.	\$0M	\$5M	\$1M	
Spons. Research	\$0M	\$4M	\$3M	
Total	\$53M	\$257M	\$43M	
\$0M			\$149M	

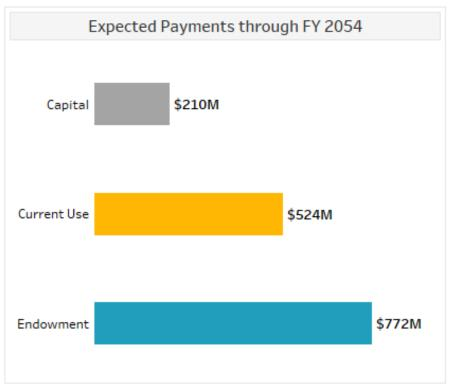


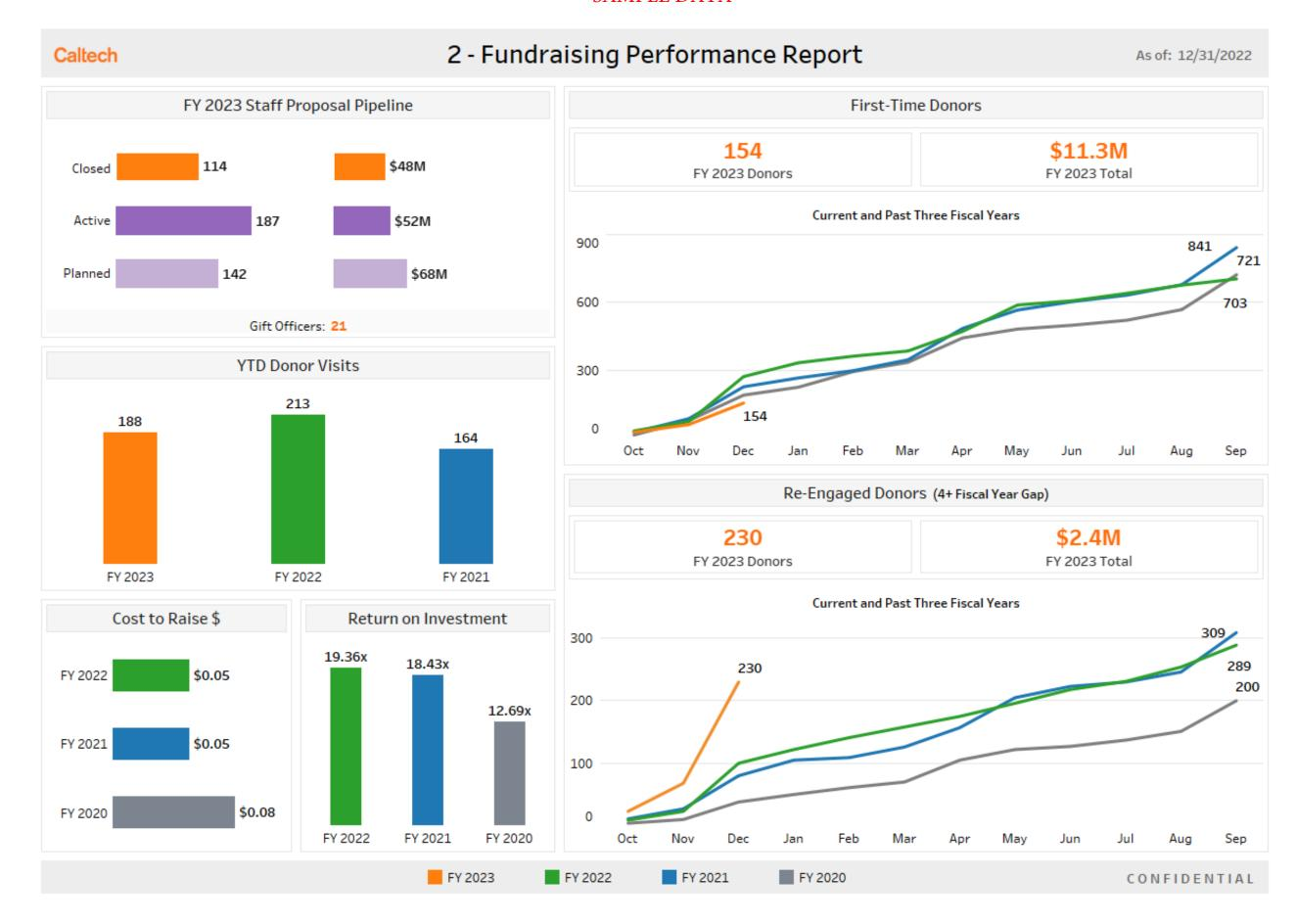


Current Use

Endowment

Capital



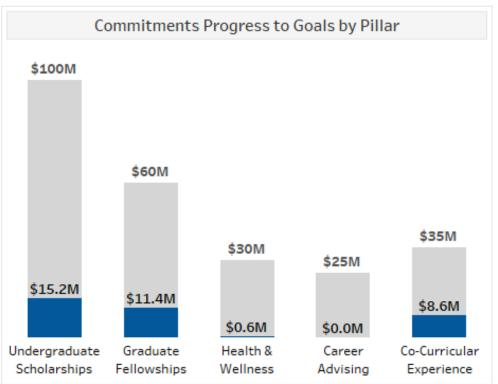




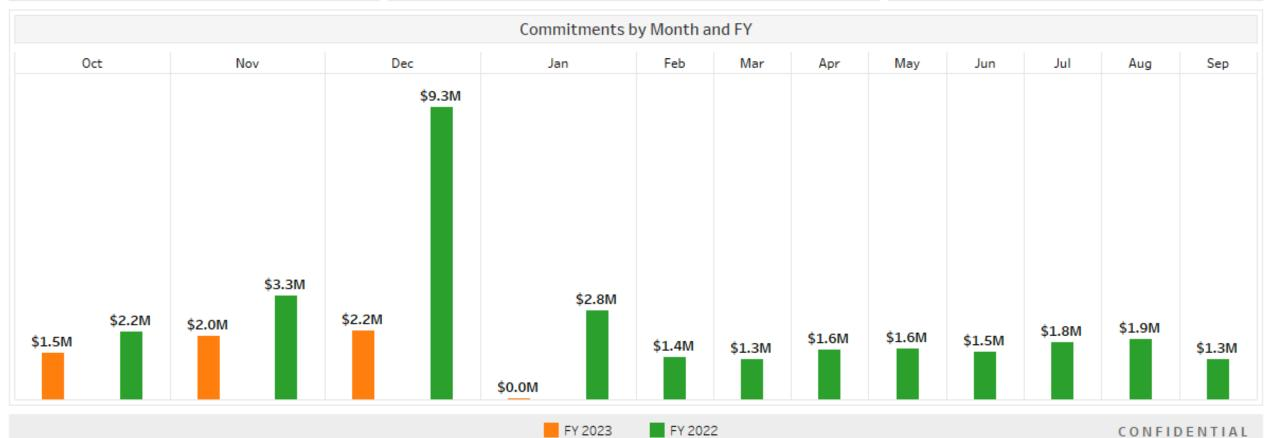
#### 3 - Campaign Fundraising Progress

10/01/2021 - 01/19/2023







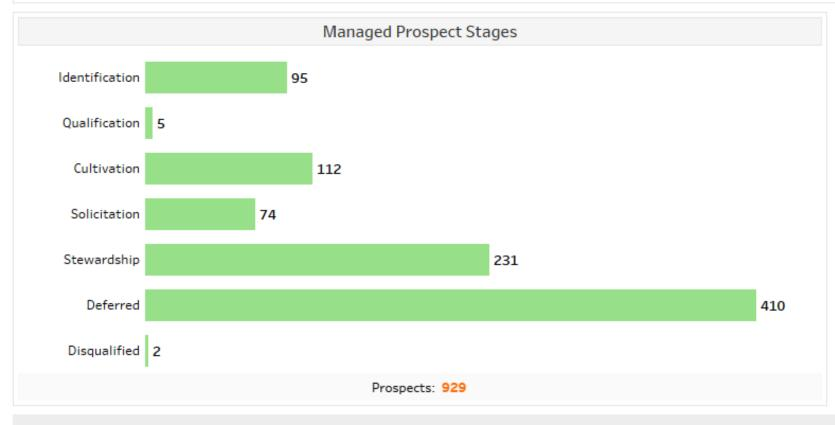


## initiative FOR STUDENTS / Caltech

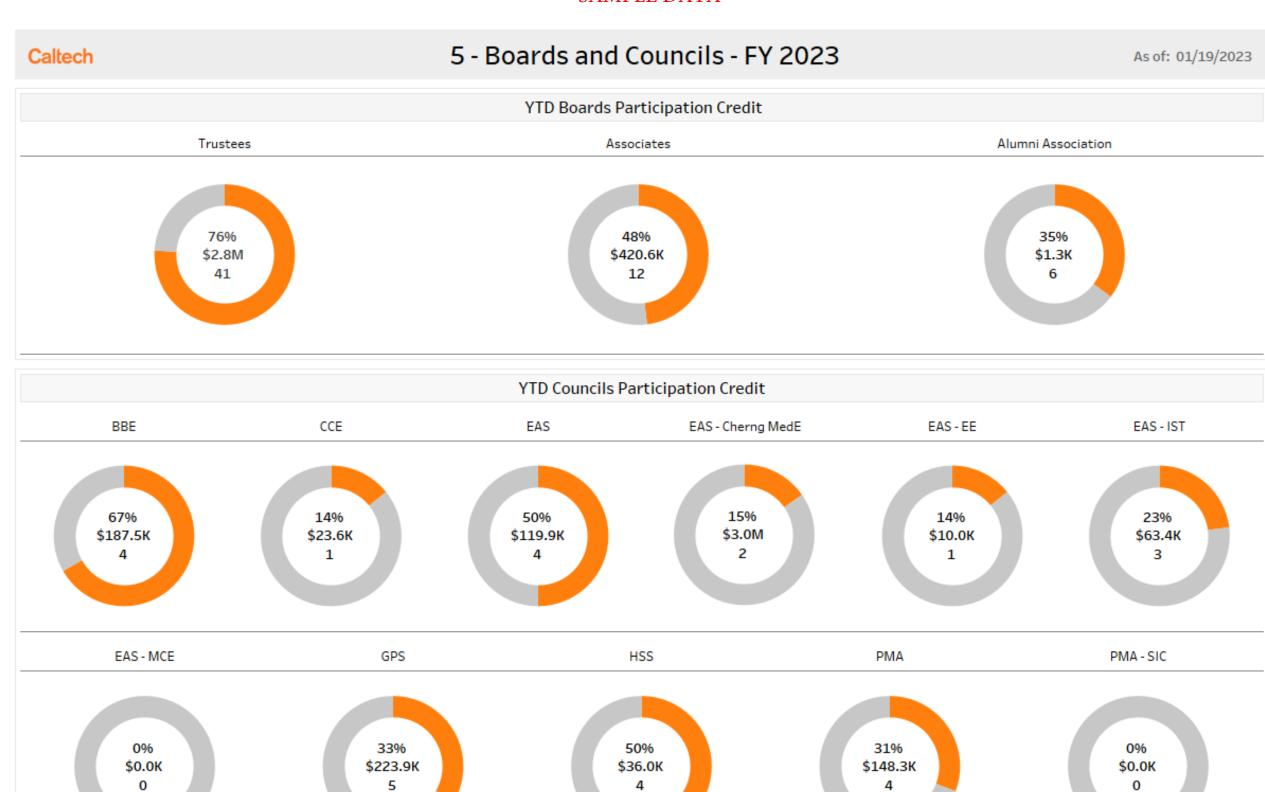
### 4 - Campaign Pipeline

10/01/2021 - 01/19/2023

Donor Pyramid: \$250M Goal								
Gift Level	Dollar Goal	Gifts Needed	Prospects Needed	Pipeline	Prospect Gap	Current Donors	Total \$ Raised	Percent of Goal
\$25M+	\$25,000,000	1	4	9	-5	0	\$0	0.0%
\$10M - \$24.9M	\$52,500,000	3	12	6	6	0	\$0	0.0%
\$5M - \$9.9M	\$52,500,000	7	28	9	19	0	\$0	0.0%
\$1M - \$4.9M	\$50,000,000	20	80	55	25	8	\$14,060,446	5.6%
\$500K - \$999.9K	\$26,250,000	35	140	41	99	15	\$9,381,483	3.8%
\$250K - \$499.9K	\$22,500,000	60	240	56	184	9	\$2,908,636	1.2%
\$100K - \$249.9K	\$16,275,000	93	372	109	263	49	\$6,090,458	2.4%
Below \$100K	\$4,975,000	many	many	n/a	n/a	1,363	\$3,387,570	1.4%
Grand Total	\$250,000,000	219	876	285	591	1,444	\$35,828,594	14.3%



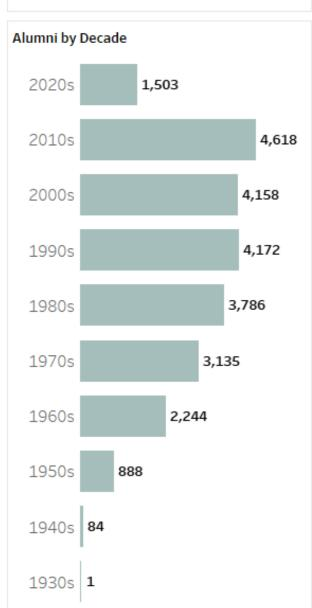


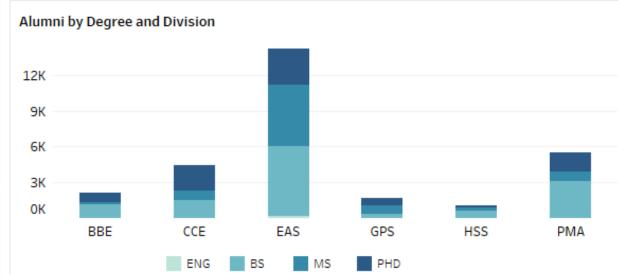


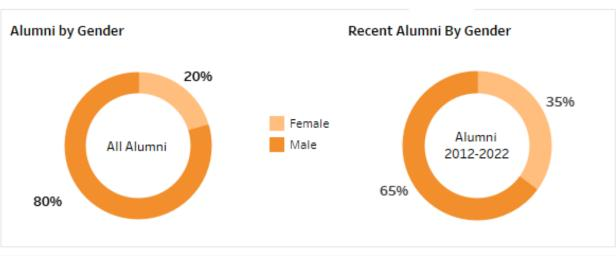
# Caltech Caltech Living Alumni As of: 01/19/2023

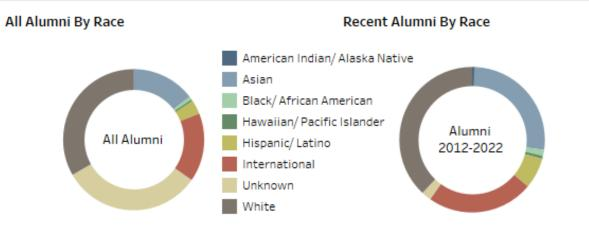


Total Degrees Conferred 29,185









**21,483** US Alumni 1,658 International Alumni

**15,160** In a CAA Region

7,981 Outside the Regions

Top Ten Alumni Cities		
Pasadena	1,099	
Los Angeles	474	
San Diego	413	
San Francisco	378	
San Jose	357	
Seattle	289	
New York	265	
Palo Alto	223	
Mountain View	202	
Sunnyvale	192	

Top 10 Alumni Employers	
California Institute of Technology	627
Google, Inc.	267
Jet Propulsion Laboratory	264
Stanford University	157
${\sf Massachusetts\ Institute\ of\ Technology}$	126
University of California, Berkeley	106
Intel Corporation	99
Microsoft Corporation	93
Apple Inc.	92
University of California, Los Angeles	91